Clostridium difficile Surveillance, 2017

Epidemiologic Classification

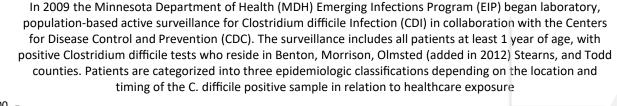
Total *C. difficile* Infections (CDI)

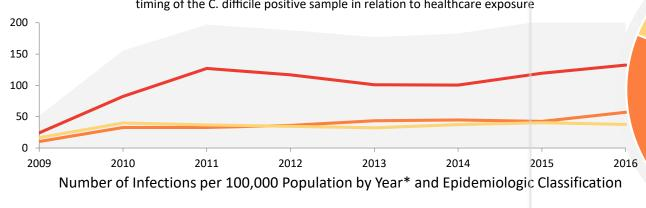
Community Associated (CA)
developed CDI in the community and had
no overnight stay in a healthcare facility in the past 12 weeks.

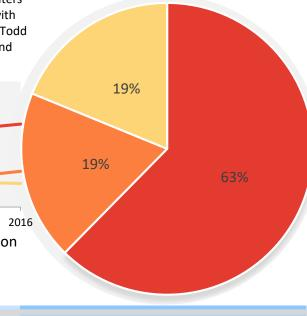
Community Onset, Healthcare Facility Associated (CO-HCFA) developed CDI in the community and had an overnight stay in a healthcare facility in the past 12 weeks.

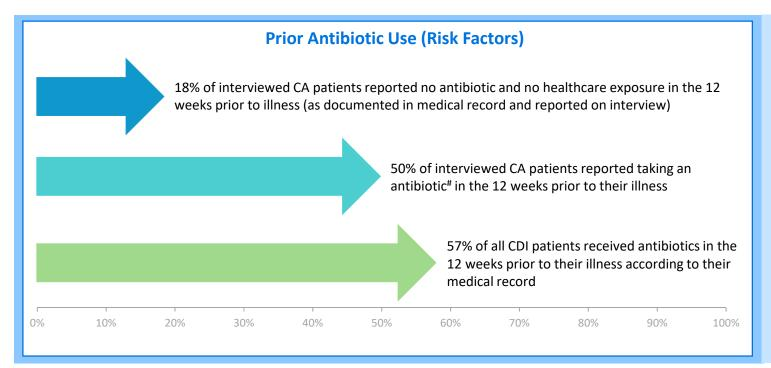
Healthcare Facility Onset (HCFO)
developed CDI in a healthcare facility
and had CDI specimen collected 4 days after admission.

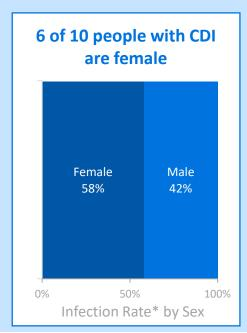
 A healthcare facility is defined as an acute care hospital, long-term acute care hospital, or long-term care facility.

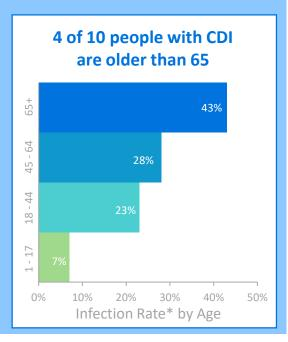














Incidence rates, per 100,000 population, based on estimated 2013 population (ages >1 yr.) data for Benton, Morrison, Olmsted, Stearns, and Todd Counties

** One major clinical laboratory switched laboratory testing methods from EIA to PCR in 2010

May have taken >1 antibiotic or for >1 problem