

# Workforce summary for Minnesota's local public health system in 2018

This report summarizes local public health system staffing in 2018, submitted by Minnesota's community health boards to the Minnesota Department of Health (MDH). Community health boards reporting staffing by job classification and area of public health responsibility. For a complete description of job classifications and areas of public health responsibility, visit Appendix A. Job classifications and Appendix B. Areas of public health responsibility.

In 2018, Minnesota's local public health system consisted of 51 community health boards. Of the 51 included in this report, 29 are single-county community health boards, 18 are multi-county community health boards, and four are city community health boards. MDH divides community health boards into eight geographic regions for analysis; to view a map of those regions, visit <u>Appendix C. Regions of the State Community Health Services</u> Advisory Committee.

MDH calculated full-time equivalents (FTEs) per 100,000 based on 2018 population estimates from the Minnesota Center for Health Statistics.

Minnesota Department of Health Center for Public Health Practice 625 Robert Street N PO Box 64975 St. Paul, MN 55164-0975 651-201-3880 health.ophp@state.mn.us www.health.state.mn.us

October 2019. To obtain this information in a different format, call: 651-201-3880.

This report was supported by funds made available from the Centers for Disease Control and Prevention, Office for State, Tribal, Local, and Territorial Support, under Federal Award Identification Number (FAIN) NB010T009245-01-00. The content in this report is that of the authors, and does not necessarily represent the official position of or endorsement by the Centers for Disease Control and Prevention.

# Statewide workforce summary

In 2018, Minnesota's local public health system employed a total of 2,598 FTEs. Between 2007 and 2018, the local public health system lost 325 FTEs, equivalent to 11 percent of the state's local public health workforce. The number of total FTEs fell sharply from 2008 to 2012, and has remained relatively stable since that time (**Figure 1**).

3,100 3,000 2,900 2,923 2,800 2,700 2,600 2,598 2,500 2,400 2,300 2011 2007 2008 2009 2010 2012 2013 2014 2015 2016 2017 2018

Figure 1. Total FTEs in Minnesota's local public health system, 2007-2018

The trend in per capita FTEs mirrors the overall downward trend in total FTEs. In 2007, the state's local public health system had 56 FTEs per capita, and that number fell sharply from 2008 to 2012. After rising somewhat in 2013, the trend in per capita FTEs continued downward to 46 FTEs in 2018 (**Figure 2**).

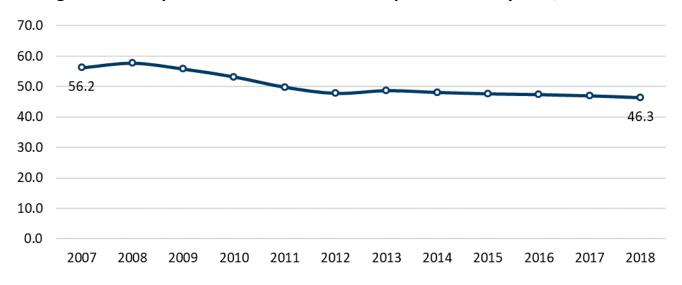


Figure 2. Per capita FTEs in Minnesota's local public health system, 2007-2018

The local public health system is supported by a variety of job classifications (**Table 1**). Nearly all community health boards employed public health nurses, accounting for 26 percent of the local public health system workforce. Together, public health nurses and other nurses represented 36 percent of the workforce. Other job

classifications with a high proportion of workers were administrative support (11 percent) and paraprofessional (7 percent). Only eight community health boards (16 percent) have epidemiologists, and all but two of these community health boards are located in the metro region.

The distribution of job classifications as a percentage of FTEs in 2018 remained virtually the same as 2017.

Table 1. Public health FTEs by job classification, and community health boards with FTEs in each job classification, Minnesota, 2018

Job classification	FTEs (#)	FTEs (%)	Community health boards with FTEs in job class (#)	Community health boards with FTEs in job class (%)
Public health nurse	669.13	26%	50	98%
Administrative support	290.38	11%	49	96%
Other nurse	249.76	10%	39	76%
Paraprofessional	169.29	7%	36	71%
Public health program specialist	84.13	3%	15	29%
Medical and public social worker	135.09	5%	20	39%
Public health educator	180.13	7%	37	73%
Health administrator	105.85	4%	51	100%
Administrative/business professional	137.22	5%	41	80%
Environmental scientist and specialist	124.18	5%	21	41%
Nutritionist	138.37	5%	35	69%
Technician	31.85	1%	10	20%
Health planner	89.16	3%	20	39%
Epidemiologist	17.67	1%	8	16%
Other*	176.24	7%	n/a	n/a
Total	2598.00	100%	n/a	n/a

**Figure 4** shows the distribution of total FTEs across all community health boards. Seven community health boards (14 percent) employed fewer than 15 total FTEs. Total FTEs employed ranged from 6 FTEs to 390 FTEs, with a median of 33 FTEs.

The five largest community health boards by population accounted for 38 percent of all FTEs and employed 988 FTEs. This was more FTEs than the 37 smallest community health boards (≤45 FTEs) combined. The community health boards employing over 85 FTEs were mostly located in the metro region, contained a large urban area, or were comprised of multiple counties.

-

<sup>\*</sup> Includes occupation safety and health specialist, community health worker, dental worker, public health informatician, physician, physical therapist, mental health counselor, interpreter, licensure/inspection/regulatory specialist, service/maintenance, other public health professional, and other.

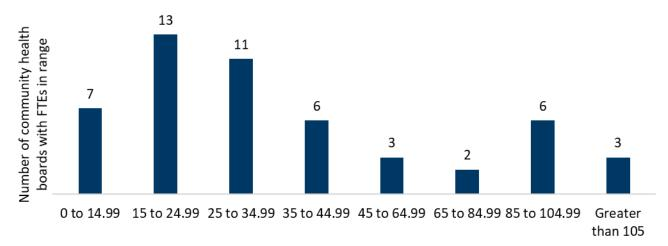


Figure 4. Distribution of total FTEs among community health boards, Minnesota, 2018

**Figure 5** shows the local public health system's FTEs per 100,000 population. Twenty-two community health boards (43 percent) employed fewer than 50 FTEs per 100,000. FTEs per 100,000 ranged from 11 FTEs to 204 FTEs, with a median of 56 FTEs per 100,000.

A majority of the community health boards with the highest FTEs per 100,000 provided direct services to smaller, rural populations.

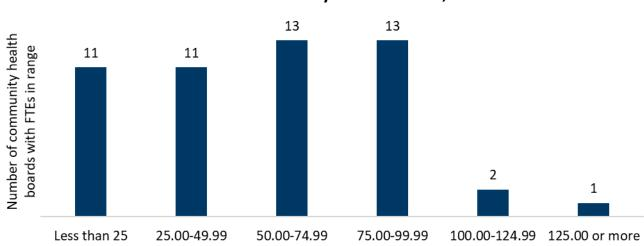


Figure 5. Distribution of FTEs per 100,000 population, Minnesota community health boards, 2018

**Figure 6** shows the number of FTEs working in each area of public health responsibility. Two areas (assure health services and healthy communities) accounted for 70 percent of the entire local public health workforce.

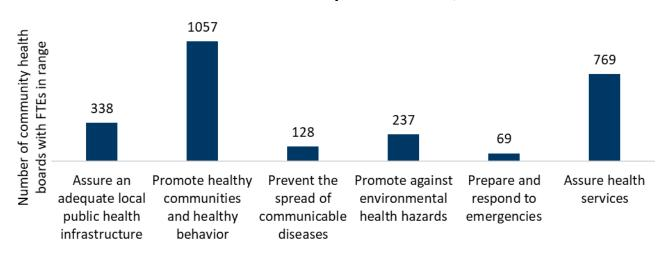


Figure 6. Total FTEs in each area of public health responsibility, Minnesota community health boards, 2018

The following summaries examine the number and type of staff in each area of public health responsibility. For more information on responsibilities in each area, visit <u>Appendix B. Areas of public health responsibility</u>.

#### Assure an adequate local public health infrastructure

Community health boards classified 338 FTEs in this area of responsibility, which accounted for 13 percent of all FTEs. While all community health boards classified at least a portion of an FTE for infrastructure, six community health boards had less than 1 FTE for this area. Twenty-seven percent of FTEs were classified as administrative support. Health administrators (18 percent) and administrative/business professionals (17 percent) also accounted for a high proportion of FTEs in this area.

# Promote healthy communities and healthy behavior

This area was staffed by 1,057 FTEs, or 41 percent of the local public health system workforce; this is a decrease of less than 1 percent (1 FTEs) from 2017. Public health nurses accounted for 35 percent of FTEs in this area. Other staff in this area included health educators (12 percent), public health nutritionists (13 percent), administrative support (9 percent), paraprofessionals (6 percent), and public health program specialists (4 percent).

# Prevent the spread of communicable disease

In the local public health system, 128 FTEs (5 percent of all FTEs system-wide) were reported as working in this area of responsibility, a decrease of 1 FTEs from 2017. Nurses, both public health and other nurses, accounted for 47 percent of the staff in the area of infectious disease. Other professions included administrative support (8 percent), and public health program specialist (6 percent). It is important to note that two community health boards accounted for 39 percent of FTEs in this area of responsibility, and 21 community health boards employed less than 1 FTE in this area.

#### Protect against environmental health hazards

This area of responsibility was staffed by 237 FTEs, or 9 percent of the local public health system workforce. Nearly half (48 percent) of this area's FTEs were environmental scientists and specialists. Other occupations included administrative support (11 percent), licensure/inspection/regulatory specialist (15 percent), and service/maintenance (4 percent). It is important to note that four community health boards accounted for 66 percent of all FTEs in this area, and seven community health boards reported no FTEs in this area.

#### Prepare and respond to emergencies

This area of responsibility accounted for three percent of all FTEs (69 FTEs), a decrease of 3 percent (2 FTEs) from 2017. Fifteen percent of emergency preparedness FTEs were public health nurses. Other professions in this area included administrative support (9 percent), health planner (17 percent), public health educator (16 percent) and program specialist (11 percent).

#### Assure health services

This area of responsibility employed 769 FTEs, a decrease of 41 FTEs (5 percent) from 2017. Nurses, including public health and other nurses, accounted for 47 percent of FTEs in this area. Other staff included paraprofessionals (12 percent), medical and public social workers (15 percent), and administrative support (9 percent).

A significant part of assure health services includes providing direct services through home health care, hospice, correctional health, and emergency medical services programs.

These direct services accounted for 174 FTEs, a decrease of 37 FTEs (18 percent) from 2017 and 126 FTEs (42 percent) fewer than 2011. These FTEs account for 23 percent of all assure health services FTEs and 7 percent of all FTEs.

# Race and ethnicity

Data on race and ethnicity of community health board staff are available for 50 community health boards (See **Table 7**). About 8 percent of community health board staff identified as a race other than white. This is an increase from 7 percent in 2017. Race other than white was determined by grouping black or African-American; American Indian or Alaska Native; Asian; Native, Hawaiian, or Other Pacific Islander; two or more races; and other/unknown into one category. In 2017, 2 percent of staff reported as Hispanic; there was no change in 2018.

Table 7. Staff race/ethnicity, Minnesota community health boards, 2018

Race/ethnicity	Count (#)	Minnesota public health workforce frequency (%)	Minnesota frequency (%)
White	2,442	89.9%	79.5%
Asian	73	2.7%	5.1%
Black or African-American	85	3.1%	6.6%
Hispanic	58	2.1%	5.5%
American Indian or Native Alaskan	7	0.3%	1.4%
Native Hawaiian / Other Pacific Islander	2	0.1%	0.1%
More than one race reported	7	0.3%	2.5%
Other/unknown	42	1.6%	n/a
Total	2,716	100.00%	100.00%

# **Regional workforce comparisons**

**Table 8** shows the number of total FTEs and FTEs per 100,000 population by region. The metro region had the greatest total number of FTEs (1158) but the fewest number of FTEs per 100,000 (31). The Southwest and South Central regions had the largest increases from 2017 (2 and 3 percent), while the other regions' staffing decreased from 2017 by a range of less than 1 to 6 percent in total FTEs. Some community health boards outside the Metro provided direct services, which contributed to the higher number of FTEs per 100,000 in Greater Minnesota.

Table 8. Regional FTE totals and FTEs per 100,000 population, Minnesota, 2018

Region	Total FTEs	% of total	FTEs per 100,000 population	Land area in square miles	Population per square mile
Northwest	114	4%	67	14,724	12
Northeast	141	5%	43	18,264	13
West Central	209	8%	90	8,076	40
Central	295	11%	38	11,829	65
Metro	1158	45%	31	2,786	1330
Southwest	147	6%	68	10,965	20
South Central	208	8%	71	5,779	51
Southeast	325	13%	64	7,205	71
All Regions	2598	100%	44	79,627	78

**Table 9** shows the number of FTEs working in each area of public health responsibility by region. The areas of assure health services and healthy communities accounted for the most FTEs in all regions. The metro region accounted for over half of the FTEs in the areas of environmental health (80 percent) and infectious disease (57 percent).

Table 9. FTEs working in each area of public health responsibility, by region, Minnesota, 2018

Region	Assure an adequate local public health infrastructure	Promote healthy communities and healthy behavior	Prevent the spread of communicable diseases	Protect against environmental health hazards	Prepare and respond to emergencies	Assure health services	Total
Northwest	15	48	5	1	4	42	114
Northeast	24	80	5	2	4	26	141
West Central	23	73	3	10	3	97	209
Central	45	145	10	5	11	79	295
Metro	113	456	73	190	28	298	1,158
Southwest	20	64	10	8	5	40	147
South Central	48	71	7	9	6	68	208
Southeast	52	120	15	12	8	118	325
All Regions	338	1,057	128	237	69	769	2,598

# **Appendix A. Job classifications**

This glossary includes brief definitions and decision guidelines for the titles in the expanded Bureau of Health Professions listing. The listing was developed over the course of the enumeration project conducted by Columbia University School of Nursing Center for Health Policy. These definitions have been slightly modified to better describe Minnesota's public health workforce; modifications have been noted.

**Health Administrator**: This single category encompasses all positions identified as leading a public health agency, program or major sub-unit. This includes occupations in which employees set broad policies, exercise overall responsibility for execution of these policies, direct individual departments or special phases of the agency's operations, or provide specialized consultation on a regional, district or area basis. Examples of occupations include department heads, bureau chiefs, division chiefs, directors, deputy directors, community health services administrators, public health nursing directors, and environmental health directors. This does NOT include managers, supervisors, or team leaders.

**Administrative/Business Professional**: Performs work in business, finance, auditing, management and accounting. Individuals trained at a professional level in their field of expertise prior to entry into public health. Examples of occupations include office manager and accountants.

Administrative Support (Including Clerical and Sales): Occupations in which workers are responsible for internal and external communication, recording and retrieval of data and/or information and other paperwork required in an office. Examples of occupations include bookkeepers, messengers, clerk-typists, stenographers, court transcribers, hearing reporters, statistical clerks, dispatchers, license distributors, payroll clerks, office machine and computer operators, telephone operators, legal assistants, secretaries, clerical support, WIC clerks, and receptionists.

**Community Health Worker**: Assist individuals and communities to adopt healthy behavior. Conduct outreach for public health, medical personnel or health organizations to implement programs in the community that promote, maintain, and improve individual and community health. Provide culturally appropriate health information on available resources, provide social support and informal counseling, advocate for individuals and community health needs, and provide services such as first aid and blood pressure screening. May collect data to help identify community health needs. In Minnesota, this may mean a person with a CHW certificate from a higher education institution or staff working in a CHW capacity as defined by the local health department/community health board personnel standards. Excludes "Health Educators".

**Environmental Scientist and Specialist**: Applies biological, chemical, and public health principles to control, eliminate, ameliorate, and/or prevent environmental health hazards. Examples of occupations include environmental researcher, environmental health specialist, food scientist, soil and plant scientist, air pollution specialist, hazardous materials specialist, toxicologist, water/waste water/solid waste specialist, sanitarian, and entomologist.

**Epidemiologist**: Investigates, describes and analyzes the distribution and determinants of disease, disability, and other health outcomes, and develops the means for their prevention and control; investigates, describes and analyzes the efficacy of programs and interventions. Includes individuals specifically trained as epidemiologists, and those trained in another discipline (e.g., medicine, nursing, environmental health) working as epidemiologists under job titles such as nurse epidemiologist.

**Health Planner/Researcher/Analyst**: Analyzes needs and plans for the development of public health and other health programs, facilities and resources, and/or analyzes and evaluates the implications of alternative policies relating to public health and health care. Includes a number of job titles without reference to the specific training that the individual might have (e.g., health analyst, community planner, research scientist).

**Interpreter**: Individuals who translate information in one language to another language for public health purposes. (This definition was modified.)

Licensure/Inspection/Regulatory Specialist: Audits, inspects and surveys programs, institutions, equipment, products and personnel, using approved standards for design or performance. Includes those who perform regular inspections of a specified class of sites or facilities, such as restaurants, nursing homes, and hospitals where personnel and materials present constant and predictable threats to the public, without specification of educational preparation. This classification probably includes a number of individuals with preparation in environmental health, nursing and other health fields.

Medical & Public Health Social Worker: Identifies, plans, develops, implements and evaluates social work interventions on the basis of social and interpersonal needs of total populations or populations-at-risk in order to improve the health of a community and promote and protect the health of individuals and families. This job classification includes titles specifically referring to social worker. (This category has been modified from the original occupational title and includes "Mental Health/Substance Abuse Social Worker.")

Mental Health Counselor: Emphasizes prevention and works with individuals and groups to promote optimum mental health. This occupation may help individuals deal with addictions and substance abuse; family, parenting, and marital problems; suicidal tendencies; stress management; problems with self-esteem; and issues associated with aging, and mental and emotional health. It can also provide services for persons having mental, emotional, or substance abuse problems and may provide such services as individual and group therapy, crisis intervention, and social rehabilitation. May also arrange for supportive services to ease patients, return to the community. It includes such titles as crisis team worker. This category excludes psychiatrists, psychologists, social workers, marriage and family therapists, and substance abuse counselors.

Occupation Safety & Health Specialist: Reviews, evaluates, and analyzes workplace environments and exposures and designs programs and procedures to control, eliminate, ameliorate, and/or prevent disease and injury caused by chemical, physical, biological, and ergonomic risks to workers. Occupations include industrial hygienist, occupational therapist, occupational medicine specialist and safety specialist. It also includes a physician or nurse specifically identified as an occupational health specialist.

**Other Nurse**: Helps plan, develop, implement and evaluate nursing and public health interventions for individuals, families and populations at risk of illness or disability. Other nurses include nurses with the following titles: RN, NP, and LPN. A nurse that has a baccalaureate or higher degree with a major in nursing and meets the requirements stated in Minnesota Rules Chapter 6316 should be classified as a "Public Health Nurse." (This is not an official EEO-4/CHP/BHPr+ definition.)

Other Public Health Professional: This includes positions in a public health setting occupied by professionals (preparation at the baccalaureate level or above) that do not fall under the specific professional categories. (This category has been slightly modified from the original occupational title.). Examples of occupations include physician assistant, laboratory professional, EMS professional, intern, speech therapist, and public relations/media specialist.

**Paraprofessionals**: Occupations in which workers perform some of the duties of a professional or technician in a supportive role, which usually require less formal training and/or experience normally required for professional or technical status. This includes research assistants, medical aides, child support workers, home health aides, library assistants and clerks, ambulance drivers and attendants, homemaker, case aide, community outreach/field worker, and advocate.

**Public Health Dental Worker**: Plans, develops, implements and evaluates dental health programs to promote and maintain optimum oral health of the public; public health dentists may provide comprehensive dental care; the dental hygienist may provide limited dental services under professional supervision. This category is specific in its inclusion of only employees trained in dentistry or dental health, but abnormally broad in that it neglects the professional/technician distinction and includes the entire range of qualifications, from dental surgeon to dental hygienist.

**Public Health Educator**: Designs, organizes, implements, communicates, provides advice on and evaluates the effect of educational programs and strategies designed to support and modify health-related behaviors of individuals, families, organizations, and communities. This title includes all job titles that include health educator, unless specified to another specific category, such as dental health educator or occupational health educator.

**Public Health Informatician**: Provides informatics expertise to establish policies, practices, and procedures for public health informatics within a program or across the agency to ensure effective use of information and information technology. Also known as public health informatics analyst, public health informatics specialist, health scientist (Informatics).

**Public Health Nurse:** Plans, develops, implements and evaluates nursing and public health interventions for individuals, families and populations at risk of illness or disability. This title only includes public health nurses who meet the requirements stated in Minnesota Rules Chapter 6316. Public health nurses must have a baccalaureate or higher degree with a major in nursing. (This category has been modified from the original occupational title.)

**Public Health Nutritionist**: Plans, develops, implements and evaluates programs or scientific studies to promote and maintain optimum health through improved nutrition; collaborates with programs that have nutrition components; may involve clinical practice as a dietitian. Examples include community nutritionist, community dietitian, nutrition scientist, and registered dietician.

**Public Health Physical Therapist**: Assesses, plans, organizes, and participates in rehabilitative programs that improve mobility, relieve pain, increase strength, and decrease or prevent deformity of individuals, populations and groups suffering from disease or injury.

**Public Health Physician**: Identifies persons or groups at risk of illness or disability, and develops, implements and evaluates programs or interventions designed to prevent, treat or ameliorate such risks; may provide direct medical services within the context of such programs. Examples include MD and DO generalists and specialists, some of whom have training in public health or preventive medicine. This job classification does not include physicians working in administrative positions (health administrator or official) and some in specialty areas (epidemiology, occupational health).

**Public Health Program Specialist**: Plans, develops, implements and evaluates programs or interventions designed to identify persons at risk of specified health problems, and to prevent, treat or ameliorate such problems. This job classification includes public health workers reported as public health program specialists without specification of the program, as well as some reported as specialists working on a specific program (e.g., AIDS Awareness Program Specialist, immunization program specialist.) Includes individuals with a wide range of educational preparation, and may include individuals who have preparation in a specific profession (e.g., dental health, environmental health, medicine, and nursing).

**Service-Maintenance**: Occupations in which workers perform duties which result in or contribute to the comfort, convenience, hygiene or safety of the general public or which contribute to the upkeep and care of

buildings, facilities or grounds of public property. Workers in this group may operate machinery. This includes chauffeurs, laundry and dry cleaning operatives, truck drivers, bus drivers, garage laborers, custodial employees, grounds keepers, drivers, transportation, and housekeepers.

**Technicians**: This classification includes occupations that require a combination of basic scientific or technical knowledge and manual skill that can be obtained through specialized post-secondary school education or through equivalent on-the-job training. Examples include computer programmers, drafters, survey and mapping technicians, photographers, technical illustrators, technicians (medical, dental, electronic, physical sciences), inspectors, environmental health technicians, nutritional technicians, detox technicians, EMS technicians, hearing and vision technicians, laboratory technicians, and computer specialists.

# Appendix B. Areas of public health responsibility

# Assure an adequate local public health infrastructure

This area of public health responsibility describes aspects of the public health infrastructure that are essential to a well-functioning public health system—including assessment, planning, and policy development. This includes those components of the infrastructure that are required by law for community health boards. It also includes activities that assure the diversity of public health services and prevents the deterioration of the public health system.

### Promote healthy communities and healthy behavior

This area of public health responsibility includes activities to promote positive health behavior and the prevention of adverse health behavior—in all populations across the lifespan in the areas of alcohol, arthritis, asthma, cancer, cardiovascular/stroke, diabetes, health aging, HIV/AIDS, Infant, child, and adolescent growth and development, injury, mental health, nutrition, oral/dental health, drug use, physical activity, pregnancy and birth, STDs/STIs, tobacco, unintended pregnancies, and violence. It also includes activities that enhance the overall health of communities.

# Prevent the spread of communicable diseases

This area of responsibility focuses on infectious diseases that are spread person to person, as opposed to diseases that are initially transmitted through the environment (e.g., through food, water, vectors and/or animals). It also includes the public health department activities to detect acute and communicable diseases, assure the reporting of communicable diseases, prevent the transmission of disease (including immunizations), and implement control measures during communicable disease outbreaks.

# Protect against environmental health hazards

This area of responsibility includes aspects of the environment that pose risks to human health (broadly defined as any risk emerging from the environment), but does not include injuries. This area also summarizes activities that identify and mitigate environmental risks, including foodborne and waterborne diseases and public health nuisances.

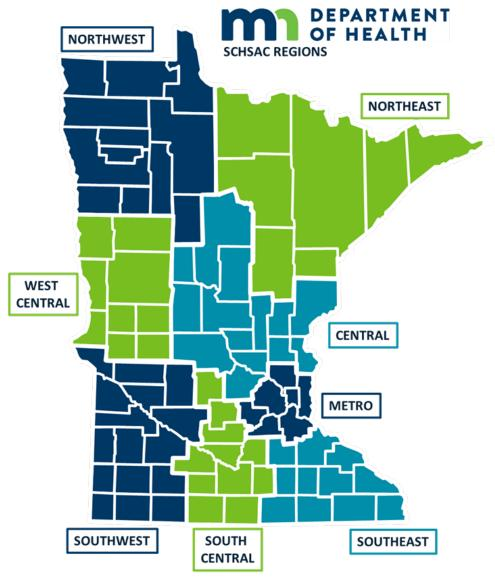
#### Prepare and respond to emergencies

This area of responsibility includes activities that prepare public health to respond to disasters and assist communities in responding to and recovering from disasters.

#### Assure health services

This area of responsibility includes activities to assess the availability of health-related services and health care providers in local communities. It also includes activities related to the identification of gaps and barriers in services; convening community partners to improve community health systems; and providing services identified as priorities by the local assessment and planning process.

# **Appendix C. Regions of the State Community Health Services Advisory Committee (SCHSAC)**



Community health board	Member counties, cities, or local health departments (2018)	SCHSAC region
Aitkin-Itasca-Koochiching	Aitkin County Health & Human Services	Northeast
	Itasca County Health & Human Services	
	Koochiching County Public Health & Human Services	
Anoka	Anoka County Human Services	Metro
Beltrami	Beltrami County Public Health	Northwest
Benton	Benton County Public Health	Central
Bloomington	City of Bloomington Community Services	Metro
Blue Earth	Blue Earth County Human Services/Social Services	South Central
Brown-Nicollet	Brown County Public Health	South Central
	Nicollet County Public Health	

Community health board	Member counties, cities, or local health departments (2018)	SCHSAC region
Carlton-Cook-Lake-St. Louis	Carlton County Public Health & Human Services	Northeast
	Cook County Public Health	
	Lake County Health & Human Services	
	St. Louis County Public Health & Human Services	
Carver	Carver County Public Health	Metro
Cass	Cass County Health, Human, & Veterans Services	Central
Chisago	Chisago County Health & Human Services	Central
Countryside	Big Stone County	Southwest
	Chippewa County	
	Lac qui Parle County	
	Swift County	
	Yellow Medicine County	
Crow Wing	Crow Wing County Community Services	Central
Dakota	Dakota County Public Health	Metro
Des Moines Valley	Cottonwood County	Southwest
	Jackson County	
Dodge-Steele	Dodge County Public Health	Southeast
	Steele County Community Services	
Edina	City of Edina: Public Health	Metro
Faribault-Martin	Faribault County	South Central
	Martin County	
Fillmore-Houston	Fillmore County Community Services	Southeast
	Houston County Public Health	
Freeborn	Freeborn County Public Health	Southeast
Goodhue	Goodhue County Health & Human Services	Southeast
Hennepin*	Hennepin County Public Health Promotion	Metro
Horizon	Douglas County	West Central
	Grant County	
	Pope County	
	Stevens County	
	Traverse County	
Isanti	Isanti County Public Health	Central
Kanabec	Kanabec County Community Health	Central
Kandiyohi-Renville	Kandiyohi County Health & Human Services	Southwest
	Renville County Health & Human Services	
Le Sueur-Waseca	Le Sueur County Public Health	South Central
	Waseca County Public Health Services	
Meeker-McLeod-Sibley	McLeod County Public Health Nursing	South Central
	Meeker County Public Health	
	Sibley County Public Health	
Mille Lacs	Mille Lacs County Public Health	Central
Minneapolis	City of Minneapolis Health Department	Metro

\_

 $<sup>^{*}</sup>$  Bloomington, Edina, Minneapolis, and Richfield are independent community health boards located within Hennepin County.

Community health board	Member counties, cities, or local health departments (2018)	SCHSAC region
Morrison-Todd-Wadena	Morrison County Public Health	Central
	Todd County Health & Human Services	
	Wadena County Public Health	
Mower	Mower County Health & Human Services	Southeast
Nobles	Nobles County Community Health Services	Southwest
North Country	Clearwater County Public Health/Nursing Services	Northwest
	Hubbard County: CHI St. Joseph's Health	
	Lake of the Woods County: LakeWood Health Center	
Olmsted	Olmsted County Public Health Services	Southeast
Partnership4Health	Becker County Public Health	West Central
	Clay County Social & Health Services	
	Otter Tail County Public Health	
	Wilkin County Public Health	
Pine	Pine County Public Health	Central
Polk-Norman-Mahnomen	Mahnomen County: Norman-Mahnomen Public Health	Northwest
	Norman County: Norman-Mahnomen Public Health	
	Polk County Public Health	
Quin County	Kittson County: Kittson Memorial Healthcare Center	Northwest
	Marshall County: North Valley Public Health	
	Pennington County: Inter-County Nursing Service	
	Red Lake County: Inter-County Nursing Service	
	Roseau County: LifeCare Public Health	
Rice	Rice County Public Health	Southeast
Richfield	City of Richfield Public Health	Metro
Scott	Scott County Public Health	Metro
Sherburne	Sherburne County Health & Human Services	Central
St. Paul-Ramsey	Ramsey County	Metro
	City of St. Paul	
Stearns	Stearns County Human Services	Central
SWHHS (Southwest Health	Lincoln County	Southwest
and Human Services)	Lyon County	
	Murray County	
	Pipestone County	
	Rock County	
	Redwood County	
Wabasha	Wabasha County Public Health	Southeast
Washington	Washington County Public Health & Environment	Metro
Watonwan	Watonwan County Human Services	South Central
Winona	Winona County Community Services	Southeast
Wright	Wright County Human Services	Central